

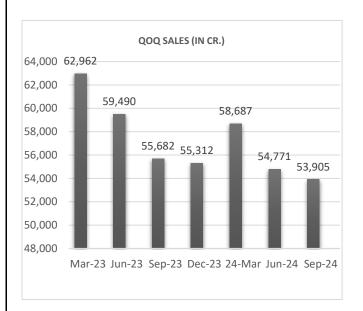
TATA STEEL

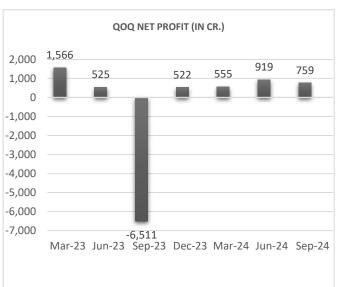
7 February 2025

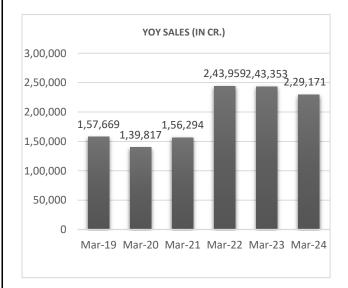
About company

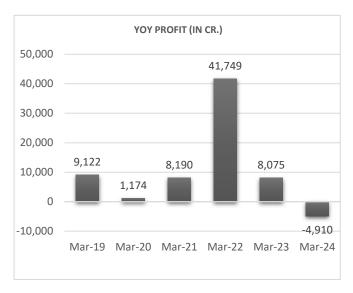
Tata Steel, founded in 1907, is one of the largest and oldest steel producers in India and a part of the Tata Group. Headquartered in Mumbai, it operates in over 26 countries with manufacturing facilities in India, Europe, and Southeast Asia. Known for its high-quality products, Tata Steel serves industries like construction, automotive, and engineering. It is also committed to sustainability, actively reducing its carbon footprint and implementing green steel initiatives. Over the decades, Tata Steel has earned a reputation for innovation, ethical business practices, and community development.

Financials

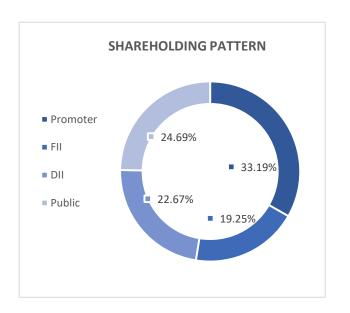








| MARKET CAP ₹ 1,62,660 Cr P/E RATIO 53.4 DIVIDEND YIELD 2.78% ROCE 7.02% ROE 6.55% FACE VALUE 1.00 3 YEARS SALES GROWTH 14% 3 YEARS PROFIT GROWTH -7% | | |
|--|-----------------------|---------------|
| DIVIDEND YIELD 2.78% ROCE 7.02% ROE 6.55% FACE VALUE 1.00 3 YEARS SALES GROWTH 14% | MARKET CAP | ₹ 1,62,660 Cr |
| ROCE 7.02% ROE 6.55% FACE VALUE 1.00 3 YEARS SALES GROWTH 14% | P/E RATIO | 53.4 |
| ROE 6.55% FACE VALUE 1.00 3 YEARS SALES GROWTH 14% | DIVIDEND YIELD | 2.78% |
| FACE VALUE 1.00 3 YEARS SALES GROWTH 14% | ROCE | 7.02% |
| 3 YEARS SALES GROWTH 14% | ROE | 6.55% |
| | FACE VALUE | 1.00 |
| 3 YEARS PROFIT GROWTH -7% | 3 YEARS SALES GROWTH | 14% |
| | 3 YEARS PROFIT GROWTH | -7% |



Our recommendation

OPTIONS INSIGHT: BUY TATASTEEL 135 CALL ABOVE 3.60 TARGET 4.40/5.20 STOPLOSS BELOW 2.60

Technical analysis

Tata Steel Ltd share prices flipped into bullish trend after remaining in a consolidation phase in yesterday's session. It gave gap up opening today and kept moving higher, breaking all previous resistance zone. The volumes are also adding up adequately. On technical front, the prices are trading above its 20 EMA level indicating a bullish momentum. Supertrend indicator is showing bullish trend as green zone is active in it (as shown in image below). The prices are expected reach 138-139 level on the upside, while on the downside 133 can act as the support level. Thus on the basis of above analysis, we recommend TATASTEEL 135 CALL option.





Disclaimer

I, Ruchi Nahar, SEBI Registered Research Analyst (INH000014544) comply with the qualification and certification requirements under SEBI (Research Analyst) Regulations, 2014. I have qualified CA, CS and MBA, has over 11 years of experience in MNCs, culminating as Head of Finance. I now leverage my expertise to guide stock market investors with strategic insights. All of the views expressed in research reports and recommendations issued by me reflect my personal views about the subject company or companies at the given point of time and I do not receive/accept any kind of compensation, directly or indirectly related to specific recommendations or views expressed in reports issued by me. I/my relatives do not at any point of time of issuing the reports have any material conflict of interest in the subject company neither I was/am/will be engaged in market making activity for the subject company. The investments discussed or views expressed in reports and recommendations issued by me may not be suitable for all investors. The user assumes the entire risk of any use made of this information. I nor any person connected with my report, accepts any liability arising from the use of research document. The recipients of research document should rely on their own investigations and should consult their own financial advisors to determine merit and risks of such investments based on their own risk appetite. Price and value of the investments referred to in this material may go up or down. Past performance is not a guide for future performance. Certain transactions including those involving futures, options and other derivatives as well as non-investment grade securities involve substantial risk and are not suitable for all investors. Reports and recommendations based on technical analysis centres on studying charts of a stock's price movement and trading volume, as opposed to focusing on a company's fundamentals and as such, may not match with a report on a company's fundamentals. Opinions expressed in research reports & recommendations will be based on the current opinions as of the date appearing in research report & recommendations. While I endeavour to update on a reasonable basis the information discussed in research reports, there may be regulatory, compliance, or other reasons that prevent me from doing so. Prospective investors and others are cautioned that any forward-looking statements are not predictions and may be subject to change without notice. So far as reports include current or historic information, it is believed to be reliable, although its accuracy and completeness cannot be guaranteed. Investment in securities market is subject to market risks. Read all the related documents carefully before investing. Registration granted by SEBI, and certification from NISM in no way guarantee performance of the intermediary or provide any assurance of returns to investors.